# A Novel Algorithm for Broadcasting in Multiple **Channel Mobile Environment**

Guang-Ming Wu<sup>1</sup>, and Derchian Tsaih<sup>2</sup> <sup>1</sup> Department of Information Management, Nan-Hua University <sup>2</sup> Department of Electronic Commerce Management, Nan-Hua University

#### **ABSTRACT**

Broadcast is an efficient and scalable method for resolving the bandwidth limitation in a wireless environment. In many applications, mobile clients might need more than one data item. However, most previous researches on query-set-based broadcasting are restricted to a single broadcast channel environment. The results are limited applicability to the upcoming mobile environments. In this paper, we relax this restriction and explore the problem of query-set-based broadcasting in multiple broadcast channels. In multi-channel query-set-based broadcasting, we discover data collision (two data items in the same query set are arranged on two channels at the same time slot) is an important factor to affect users' access time. In this paper, we introduce the new data collision problem motivated by multi-channel query-set-based broadcasting environment. We then present a two-stage scheme of data partitioning and data matching to solve the new data collision problem. Experiments are performed to justify the benefit of our approach.

Index Terms—Access time, data broadcast, mobile environment, multi-channel, query-set-based broadcasting.

#### Introduction

Recent advances in computer hardware technology have made possible production of small computers, like PDAs and notebooks, which can be carried around by users. These small computers can be equipped with wireless communication devices that enable users to access global data services from any location. In a wireless

environment, there are two kinds of communications between a server and the mobile clients. One is broadcasting and the other is request-and-reply. Due to restrictions on bandwidth and energy, in wireless environment the broadcasting method is preferred [11].

Two important factors must be considered in a broadcast-based information system,

access time [1, 3, 13, 16, 21, 24, 25] and tuning time [5, 7, 10, 17]. The access time is the time elapsed from the moment a client device submits a query into the broadcast channel to the moment the desired data are acquired. This is the total time a client device must spend and is often used to evaluate the performance of the broadcast system. The tuning time is the time spent by the client listening to the broadcast channel. When the clients are listening to the data in the broadcast channel, the clients are in the active mode. Therefore, the tuning time is used evaluate the to consumption of the clients. The aim of our paper is to reduce the access time through intelligent organization of the broadcast data.

Many approaches have been proposed to reduce the access time [1, 2, 4, 8, 9, 14, 18, 20]. In these papers, a single broadcast channel is used to broadcast data items in different frequencies according to their relative access rates. Note that, there exist situations where multiple low-bandwidth physical channels cannot be combined into a single high-bandwidth physical channel [19, 22]. In the multi-channel environment, the system can schedule data items on multiple channels [19, 22]. In addition, several network standards, such as FDMA-based systems, divide the network bandwidth into several physical channels where individual

mobile clients listen to one channel at a time.

Furthermore, most of the previous approaches assume that each mobile client needs only one data item. They do not consider the relationship between data objects when a query contains more than one data item. However, in many situations, a mobile client might need more than one item of data. [3, 8, 15, 23] proposed scheduling methods for single channel query-set-based data broadcasting. These works studied on broadcasting dependent data are restricted to a single broadcast channel environment. The results are limited applicability to the upcoming mobile environment. To view of explore this, in this paper, we query-set-based broadcast problem multiple broadcast channels. In multi-channel mobile environment, the data items must be scheduled in the channels. Data collision occurred when two data items are transmitted to a mobile client on two different channels at the same time slot. Since the mobile client can only listen to a channel at the same time to access one of the data items, data collision forces the mobile client to wait for another until next broadcast cycle. This leads to an increase of the client's access time and the length of the access time are certain to exceed one broadcast cycle length. To reduce the number of data collisions, an intelligent idea is partitioning the data items which are

in same query set into the same channel. Therefore, this is an important work to develop a good partition method to reduce the dependent data items (data items in the same query set) into different channels.

In this article, we introduce a new data collision problem motivated by multi-channel mobile environment. For the data collision problem, we investigate an efficient partitioning method. Our partitioning algorithm can partition all data items into K channels and reduce the data collision probability. Following the partitioning, we propose a matching based method to decide which data items (partitioned in different channels) will be broadcasted in the same time slot and minimize the number of data collisions. In the matching algorithm, we first transfer the matching problem into a maximum flow problem. Next, we applied the maximum bipartite matching technique which derived from the Ford-Fulkerson method [6] to reduce the number of data collisions. Experimental results show that our algorithm can reduce the number of data collisions required for queries efficiently.

The remainder of this paper is organized as follows. Section 2 formulates the data collision problem in broadcast environment. Section 3 proposes our two-stage algorithm. Section 4 reports the experimental results. Finally, conclusions are given in Section 5.

#### Problem Formulation

Figure 1 shows an example system architecture of a data broadcast system which broadcasts data items periodically according to a broadcast scheduling. We assume that there are K channels in a broadcast area, each denoted  $C_i$ ,  $1 \le i \le K$ . A database is made up of N unit-sized items, denoted  $d_i$ ,  $1 \le j \le N$ . Each item is broadcasted on one of the channels, so  $C_i$  broadcasts  $N_i$  data items  $1 \le i$ 

$$\leq K$$
,  $\sum_{i=1}^{K} N_i = N$ . Let L be the length of the

broadcast program. L is equal to  $\left\lfloor \frac{N}{K} \right\rfloor$ . We

assume that  $N = K \times L$  without loss of generality. Each channel broadcasts its data items periodically according to a broadcast scheduling. Please see figure 1. A broadcast scheduling is an arrangement of all data items D on K broadcast channels and every data item appears in exactly one position on one of the channels.

Let  $Q = \{q_1, q_2, ..., q_M\}$  be a set of Mquery patterns whose data set and frequency (or weight) are denoted by  $QDS(q_i)$ , and freq  $(q_i), 1 \le i \le M.$  Let  $D = \{d_1, d_2, ..., d_N\},\$ denote the union of the data items of Q, that

is, 
$$D = \bigcup_{1 \le i \le M} QDS(q_i)$$
.

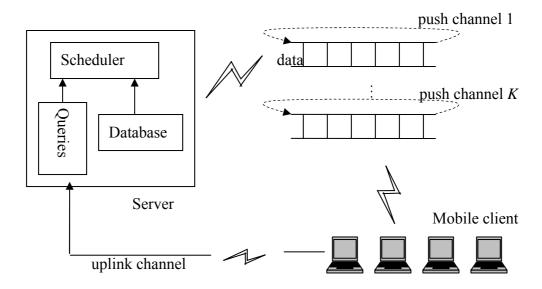


Figure 1: An architecture of a multi-channel wireless broadcasting system.

Example 1: As shown in figure 2, consider a database D containing eight data items,  $D = \{d_1, d_2, ..., d_8\}$ . Assume that there are two channels on server. Data items  $d_1, d_2, d_5$ , and  $d_8$  are partitioned into channel 1 and  $d_3, d_4, d_6$ , and  $d_7$  are partitioned into channel 2. The broadcast ordering of channel 1 is  $d_7$ ,  $d_8$ ,

 $d_2>$  and channel 2 is  $< d_4, d_7, d_6, d_3>$ . There are four queries in Q,  $Q=\{q_1, q_2, q_3, q_4\}$ . Suppose  $QDS(q_1)=\{d_1, d_4\}$ ,  $QDS(q_2)=\{d_2, d_6\}$ ,  $QDS(q_3)=\{d_5, d_8\}$ , and  $QDS(q_4)=\{d_3, d_7\}$ .  $D=\bigcup_{1\leq i\leq 4}QDS(q_i)$ .

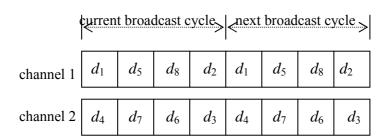


Figure 2: An example of a broadcast program. There are two channels and eight data items.

Given two data items  $d_i$  and  $d_i$ , if  $\{d_i, d_i\} \subset$  $QDS(q_k)$  and  $d_i$  and  $d_j$  are scheduled in the same time slot of two different channels. We call that a data collision (DC) occurred in  $QDS(q_k)$ , denoted by  $d_i \cong d_i$ . As shown in example 1,  $\{d_1, d_4\} \subset QDS(q_1)$ , and  $d_1$  and  $d_4$ are scheduled in the same time slot of channel 1 and channel 2, respectively. Therefore,  $d_1 \cong d_4$ , and there is a DC in  $QDS(q_1)$ . Since a mobile client can only listen to one channel at the same time, one of the data items,  $d_1$  or  $d_4$ , can be accessed in current broadcast cycle and the other one must be waited until next broadcast cycle. It is thus evident that a DC will lead to an increase of a client's access time.

Theorem 1: Given a broadcast scheduling and two queries  $q_i$  and  $q_j$ , if query  $q_i$  has a DS in its QDS and query  $q_i$ 's QDS is not occurred any DS, then the  $q_i$ 's access time is longer than the  $q_i$ 's access time.

Proof: Figure 3 shows a broadcast scheduling. If  $QDS(q_i) = \{d_{i1}, d_{i2}, d_{i3}, d_{i4}, d_{i5}\},\$ 

and  $d_{i2} \cong d_{i5}$ . The shaded box represents a complete cycle time. (The length of the shaded box is equal to L.) The left border of the box represents the start time of a client that submits the query  $q_i$  to access data items. However we slide the box to anywhere (a client start turning on a channel anywhere), the box will cover all data items one time exactly. The data items which do not induce a DC can be accessed during the box (time=L), i.e.  $d_{i1}$ ,  $d_{i3}$ , and  $d_{i4}$  can be accessed. But  $d_{i2} \cong$  $d_{i5}$ , therefore, the client will select one of channels to receipt  $d_{i2}$  or  $d_{i5}$  at the time. The other data item will receipt until next broadcast cycle. Therefore, the  $q_i$ 's access time is longer than L. Oppositely, given a query  $q_i$ , if all data items in  $q_i$  are not inducing any a DS. The box will cover all  $q_j$ 's data items during one length of a cycle time and receipts them. Therefore, the access time of  $q_i$  is less than L. So the  $q_i$ 's access time is longer than the  $q_i$ 's access time.

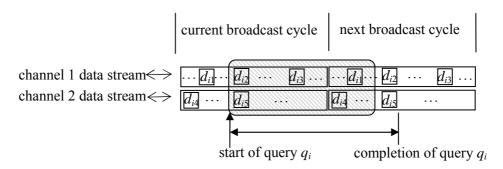


Figure 3: An example of data broadcast scheduling. It shows the negative influence on access time of a query by a DC.

By the theorem 1, hence, this is an important issue to reduce the number of DCs in a multi-channel data broadcast program.

**Data Broadcast Collision Problem** (**DBCP**): Given a set of query patterns  $Q = \{q_1, q_2, ..., q_M\}$  with their frequencies (weights), the data broadcast collision problem is to find an optimal broadcast schedule which minimizes total data collisions of the query patterns.

## 3. Our Approach

In this section, we present an algorithm for *DBCP*. Our scheduling algorithm consists of two stages: the partitioning followed by the matching.

#### 3.1 Partitioning Algorithm for the DBCP

To obtain an efficient initiation, we use a partition algorithm that partitions all data items into K channels. The objective is to reduce the data collision probability. The main idea is described as follows: if two data items  $d_i$  and  $d_j$  belong to the same QDS, we will partition  $d_i$  and  $d_j$  into the same broadcast channel as far as possible. Then the two data items will not induce a DC. Otherwise, if  $d_i$  and  $d_j$  are partitioned into different channels, maybe  $d_i$  and  $d_j$  will be scheduled in the same time slot and inducing a DC. We called this is a *tended data* 

collision (TDC). When two data items occur to a TDC, they will possible be a DC in a data broadcast scheduling. In other words, if two data items belong to the same QDS and they are not a TDC, then they do not lend to a DC.

Given a set of weighted queries  $Q = \{q_1, q_2, \dots, q_n\}$ 

 $q_2, ..., q_M$  whose union of QDSs is  $D = \{d_1, ..., q_M\}$ 

 $d_2, ..., d_N$ , it can be modeled by a graph G =(V, E), called query graph, where V represents the data items and the edge set E represents which two data items belong to the same query.  $E = \{e_{i,i} \mid d_i \in QDS(q_k) \text{ and } d_i \in QDS(q_k) \}$  $QDS(q_k)$ , where  $q_k \in Q$  }. Let  $w_{i,j}$  denote the weight of edge  $e_{i,i}$ .  $w_{i,j} = \sum_{i} freq(q_i)$ , if  $\{d_i, d_i\}$  $d_i$ CQDS $(q_k)$ . For example, given a database D containing six data items  $d_1, d_2, ..., d_6$ , if there are three queries  $q_1$ ,  $q_2$ , and  $q_3$ . Assume that  $QDS(q_1) = \{d_1, d_2, d_5\}, QDS(q_2) = \{d_1, d_5, d_5\}$  $d_6$ },  $QDS(q_3) = \{d_2, d_3, d_4, d_5\}$ , and  $ferq(q_1) =$  $ferq(q_2) = ferq(q_3) = 1$ . We can represent it by the graph G = (V, E) as shown in the figure 4.  $V = \{v_1, v_2, ..., v_6\}$  and  $E = \{e_{1,2}, e_{1,5}, e_{1,6}, e_{2,3}, e_{1,6}, e_{2,6}, e$  $e_{2,4}, e_{2,5}, e_{3,4}, e_{3,5}, e_{4,5}, e_{5,6}$ . Because of  $\{d_1, d_5\}$  $\subset QDS(q_1)$  and  $\{d_1, d_5\} \subset QDS(q_2), w_{1,5} =$  $ferq(q_1) + ferq(q_2) = 2$ . Similarly,  $w_{2,5} =$  $ferq(q_2) + ferq(q_3) = 2$  because of  $\{d_1, d_5\} \subset$  $QDS(q_2)$  and  $\{d_1, d_5\} \subset QDS(q_3)$ . The weights of the other edges are equal to 1.

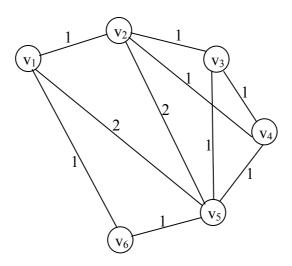


Figure 4: Graph modeling for weighted query set.

Let |V| denote the number of vertices in V. The partitioning problem is dividing V into Ksets (K channels)  $V_1, V_2, ..., V_K$ , where

$$V_{i} \cap V_{j} = \emptyset, i \neq j$$

$$|V_{i}| = |V_{j}|, 1 \leq i, j \leq K$$

$$\bigcup_{i=1}^{K} V_{i} = V$$

Partition is also referred to as a cut. The cost of partition is called the cut-size, which is the total weight of edges crossing the cut. A cut-size represents the number of TDCs among queries. Let  $C_{i,j}$  be the cut-size between partitions  $V_i$  and  $V_i$ . The objective of partitioning problem minimizes the

$$\sum_{i=1}^{K} \sum_{j=1}^{K} C_{i,j}$$
, where  $i \neq j$ .

Multiway partitioning can be normally reduced to a series of two-way or

bipartitioning problem. Each component is hierarchically bipartitioned until the desired number of components is achieved. In this paper, we will restrict ourselves bipartitioning. We call the partitioning process is bisectioning and the partitions are bisections.

Based on KL algorithm [12], we propose a bipartition algorithm in the following. In this bipartitioning algorithm, we start by initially partitioning the graph G = (V, E) into two subsets of equal sizes. Vertex pairs are exchanged across the bisection if exchange improves the cutsize. The above procedure is carried out iteratively until no further improvement can be achieved.

Consider the query graph given in figure 4. The initial partitions are  $V_1 = \{v_1, v_2, v_3\}$  and  $V_2 = \{v_4, v_5, v_6\}$ . (It is shown in figure 5(a).) Notice that the initial cutsize is 8. The next step of the algorithm is to choose a pair of vertices whose exchange results in the largest decrease of the cutsize or results in the smallest increase, if no decrease is possible. The cost reduction for moving vertex  $v_i$ , denoted by  $D_i$ .  $D_i$  is defined as

$$D_i = E_i - I_i$$

where  $E_i$  is the total cost of edges of vertex  $v_i$  that cross the bisection boundary (if  $v_i \in V_1$ ,  $E_i = \sum_{v_i \in V_2} w_{x,i}$ ) and  $I_i$  is the total cost of edges

of vertex  $v_i$  that do not cross the boundary (if  $v_i \in V_1$ ,  $I_i = \sum_{v_i \in V_1} w_{x,i}$ ). If  $v_i$  and  $v_j$  are

exchanged, the decrease of cost is  $G_{v_i,v_i} = D_i + D_j - 2w_{i,j}$ . In the example given in figure 5(a), for vertex  $v_1$ ,  $E_1 = w_{1,5} + w_{1,6} =$ 2+1 = 3,  $I_1 = w_{1,2} = 1$ ,  $D_1 = 3-1 = 2$ . Similarly, for vertex  $v_4$ ,  $E_4=1+1=2$ ,  $I_4=1$ ,  $D_4=2-1=1$ . In this example, this is a suitable vertex pair,  $(v_1, v_4)$ , which decreases the cutsize by 3  $(G_{v_1,v_4} =$  $D_1 + D_4 - 2w_{1,4} = 2 + 1 - 0 = 3$ ). A tentative exchange of this pair made. Figure 5(b) shows the result of the tentative exchange. Let  $g_i$  denote the decrease of *i*th tentative exchange. Therefore,  $g_1$  is equal to 3. These two vertices are then locked. (The locked vertices represented by shaded nodes.) This lock on the vertices prohibits them from taking part in any further tentative exchanges. If  $v_i \in V_1$  and  $v_j \in V_2$  are interchanged, then the new *D*-values, *D*', are given by

$$D_{x}' = D_{x} + 2w_{x,i} - 2w_{x,i}, \forall v_{x} \in V_{1} - \{v_{i}\}$$

$$D_{y}' = D_{y} + 2w_{y,j} - 2w_{x,i}, \forall v_{y} \in V_{2} - \{v_{j}\}$$

The above procedure is applied to the new partitions, which gives a second vertex pair of  $(v_2, v_6)$ . This procedure is continued until all vertices are then locked. Figure 5(c) and 5(d) shows the results of the second and third tentative exchanges, respectively. During this process, a log of all tentative exchanges and the resulting cutsizes is stored. Table 1 shows the log of vertex exchanges for the given example. Let  $ps_k$  denote the partial sum of cutsize decrease over the exchanges of first k

vertex pairs,  $ps_k = \sum_{i=1}^k g_i$ . Note that the

ps-values are given in the column 4 of the table, e.g.,  $ps_1 = 3$ ,  $ps_2 = 2$  and  $ps_3 = 0$ . The value of k for which  $ps_k$  gives the maximum value of all partial sum is determined from the table. In this example, k=1 and  $ps_1 = 3$  is the maximum partial sum. The first k pairs of vertices are actually exchanged. In this example, the first vertex pair  $(v_1, v_4)$  is actually exchanged, resulting in the bisection shown in figure 6. This completes an iteration and a new iteration starts. However, if no decrease of cutsize is possible during an iteration, the algorithm stops. Table 2 shows

the log of the second iteration. The maximum partial sum is equal to 0. Therefore, no vertex is exchanged and the bisection in figure 6 is the final bisection. The algorithm is summarized in figure 7.

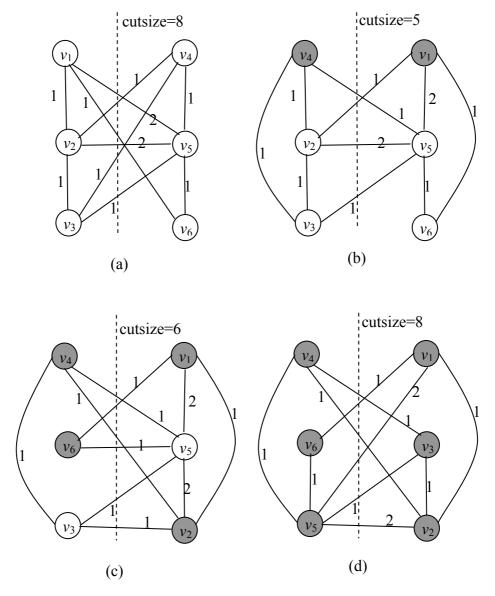


Figure 5: (a) The initial bisection. (b) The result of the first tentative exchange which exchange vertices  $v_1$ and  $v_4$ . (c) The result of the second tentative exchange. (d) The result of the third tentative exchange.

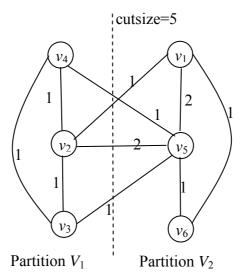


Figure 6: The final partitions of figure 5.

i	Vertex Pair	$g_i$	$ps_i$	Cutsize
0	-	-	-	8
1	$(v_1, v_4)$	3	3	5
2	$(v_2, v_6)$	-1	2	6
3	$(v_3, v_5)$	-2	0	8

Table 1: The log of the vertex exchanges. (Iteration 1.)

i	Vertex Pair	$g_i$	$ps_i$	Cutsize
0	-	-	-	5
1	$(v_2, v_6)$	-1	-1	6
2	$(v_1, v_4)$	-1	-2	7
3	$(v_3, v_5)$	2	0	5

Table 2: The log of the vertex exchanges. (Iteration 2.)

# **Input:** G(V,E), |V|=2n**Output:** Balanced bi-partition $V_1$ and $V_2$ with small number of TDCs 1 Random bipartition V into $V_1$ and $V_2$ such that $|V_1|=|V_2|$ , $V_1 \cap V_2=\emptyset$ , and $V_1 \cup$ $V_2=V$ ; 2 repeat 3 Compute $D_i$ , $\forall v_i \in V$ ; For i = 1 to n4 5 Find a pair of unlocked vertices $v_{x_i} \in V_1$ and $v_{y_i} \in V_2$ whose exchange with largest $G_{x_i, y_i}$ Exchange and mark $v_{x_i}$ and 6 $v_{y_i}$ as locked, store the gain 7 Compute the new $D_i$ , for all unlock $v_i \in V$ ; Find k, such that $ps_k = \sum_{i=1}^{k} g_i$ is 8 maximized; 9 if $ps_k > 0$ then 10 Move $v_{x_1}$ , $v_{x_2}$ , ..., $v_{x_k}$ , from $V_1$ to $V_2$ , and $v_{y_1}, v_{y_2}, ..., v_{y_k}$ from $V_2$ to $V_1$ ; 11 Unlock v, $\forall v \in V$ ; Until $ps_k \leq 0$ .

**Algorithm** Partitioning (G)

Figure 7: The partition algorithm for *DBCP*.

## 3.2 Matching Algorithm for the DBCP

Following the partitioning, a matching based method is applied to decide which two data items (partitioned in different channels) will be broadcasted in the same time slot. The matching algorithm has to minimize the number of data collisions. As the example shown in figure 2, it has given us a picture of how the mismatching of data items  $d_1$  and  $d_4$  on the broadcast sequences could increase the access time of the client. In this subsection, we applied the maximum bipartite matching technique to reduce the number of DCs.

The maximum bipartite matching technique [6] is a well known method that derived from the Ford-Fulkerson method to find the maximum flow in a flow network. In order to transform the DBCP to the maximum bipartite matching problem, we consider the output of the partition algorithm as a bipartite network. Given a graph G = (V, E) that is output from the partition algorithm, where  $V=V_1\cup V_2$  and  $V_1 \cap V_2 = \emptyset$ . We construct the corresponding flow network G' = (V', E') for the bipartite graph G as follows. We let the source s and sink t be new vertices not in V, and we let  $V'=V\cup\{s,t\}$ . The directed edges of G' are generated by the following rules:

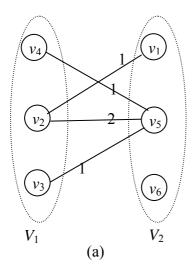
R1: If there are two vertices  $v_i \in V_1$ ,  $v_j \in V_2$  and  $e_{i,j} \notin E$ , then we add an edge  $e_{i,j}$  into E' with unit capacity.

R2:  $\forall v_i \in V_1$ , we add an edge  $e_{s,i}$  into E' with unit capacity.

R3:  $\forall v_j \in V_2$ , we add an edge  $e_{j,t}$  into E' with unit capacity.

All edges have only one capacity. This made sure that one unit capacity were shipped from a vertex  $v_i \in V_1$  to a vertex  $v_j \in V_2$  at most. In other words, a vertex  $v_i \in V_1$  is matched to a vertex  $v_j \in V_2$  at most. Similarly, a vertex  $v_j \in V_2$  is matched to a vertex  $v_i \in V_1$  at most. Rule R1 creates en

edge between two vertices  $v_i$  and  $v_j$  if they do not induce a TDC, and gives unit capacity to the edge. Therefore, in the flow-based algorithm,  $v_i$  and  $v_j$  can be matched together and have no DC occurring. That is to say, if  $v_i$  and  $v_j$  inducing to a TDC, rule R1 avoids the two vertices matching together and inducing a DC. As shown in figure 8(a), this is the output of figure 5, vertices are partitioned into two sets  $V_1 = \{v_2, v_3, v_4\}$  and  $V_2 = \{v_1, v_5, v_6\}$ . There are five TDCs between  $V_1$  and  $V_2$ . Figure 8(b) shows the flow network which is corresponding to the bipartite graph of figure 8(a).



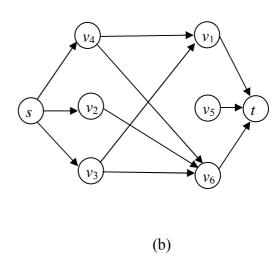


Figure 8 (a) Bipartite graph G = (V, E), where V is partitioned into two sets  $V_1$  and  $V_2$ . (b) The corresponding flow network G' = (V', E').

Apply the Ford-Fulkerson method [6]

on the flow network G' to find a maximum

flow. We can find a maximum bipartite matching of the graph. As shown in Figure 9, the corresponding flow network G' with a maximum flow is shown. Shaded edges have a flow of 1 unit capacity, and all other edges carry no flow. The shaded edges from  $V_1$  to  $V_2$  correspond to those in a maximum matching of the data items. The vertices  $v_1$  and  $v_4$  are matched together and they will be scheduled in the same time slot of different channels. Similarly, vertices  $v_2$  and  $v_6$  are scheduled in the same time slot. The other vertices  $v_3$  and  $v_5$  are unmatched. Let  $\alpha$  denote the set of all matched vertex pairs. In this case,  $\alpha = \{(v_1, v_2, a_1)\}$  $v_4$ ),  $(v_2, v_6)$ }.

For unmatched vertices, like  $v_3$  and  $v_5$ , we propose a greedy scheme to minimize the number of DCs in the following. If there are two unmatched vertices  $v_i \in V_1$  and

 $v_j \in V_2$ , that is, there doesn't exist an edge connected  $v_i$  and  $v_i$  in the flow network G'. In other words, there exists an edge connected  $v_i$  and  $v_i$  in the graph G. If they are matched together, it will induce  $w_{i,j}$ DCs. Let  $V_1''$   $(V_2'')$  denote the unmatched vertices in  $V_1$  ( $V_2$ ), and E'' denote the edges in the query graph G which are between  $V_1''$  and  $V_2''$ . In our method, first, we sort the edges in E'' by their weights. Next, we select an edge by the ordering recursively. We select the first edge  $e_{i,j}$  with the smallest weight, and match vertices  $v_i$ , and  $v_j$  together, and add  $(v_i, v_j)$  into  $\alpha$ . Then, we remove all edges connected with  $v_i$  or  $v_j$  from E''. The scheme is done to the set E'' emptied. The matching algorithm is summarized in figure 10.

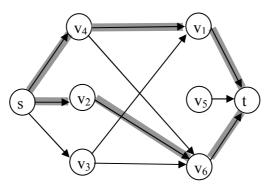


Figure 9: The corresponding flow network G' with a maximum flow.  $v_4$  will be matched to  $v_1$ , and  $v_2$  will be matched to  $v_6$ .

# **Algorithm** Matching (G)

**Input:** G(V,E), |V|=2n, V was partitioned into two sets  $V_1$  and  $V_2$  such that  $|V_1|=|V_2|$ ,  $V_1 \cap V_2=\emptyset$ , and  $V_1 \cup V_2=V$ 

**Output:** Bipartite matching  $\alpha$  of  $V_1$  and  $V_2$  with less number of DCs

- 1 Using rules R1, R2, and R3 to construct the flow network *G*' by graph *G*
- 2 Run the Ford-Fulkerson algorithm on G' to find maximum bipartite matching α
- **3 For** i = 1 to /E/
- 4 if  $(e_{i,j} \in E, v_i \in V_1, v_j \in V_2, \text{ and } (v_i, v_i) \notin \alpha)$  then
- 5 Add  $e_{i,j}$  into E'';
- 6 Sorting the edges of E" by their weights;
- 7 While  $(E'' \neq \emptyset)$
- 8 Select the first edge  $e_{i,j}$  of E'';
- 9  $\alpha = \alpha \cup \{(v_i, v_i)\};$
- Remove the edges connected with  $v_i$ , or  $v_i$  from E'';

## 11 Return α

Figure 10: The matching algorithm for DBCP.

# 4. Experimental Results

Our algorithms have been implemented in the JAVA language on a PC with a Pentium IV 3.2 G microprocessor and 512 MB RAM. We generate query sets to evaluate the performance of the approach over a range of data characteristics. The parameters used in the generation of query sets include N, M, S, and F. Parameter N is defined as the number of data items that are delivered on broadcasting channel. Every data item on the broadcast channels is accessed by one or more queries. Parameter M is defined as the total number of query patterns that access parts of the broadcast data set. Selectivity S is the maximum degree of a query's QDS size over the size of broadcast data set in terms of percentage. For example 3% selectivity means a query accesses at most 3% of the N data items. We consider three different kinds distribution of query's occurrence frequency: uniform distribution, normal distribution, and exponential distribution. We assume the size of each data item to be equal and set all data items' size as one unit length. The number of broadcast channels set to 2.

In the first experiment, we change the number of data items N with 200 queries and 5% selectivity. The three kinds of distribution of query's occurrence frequency (uniform distribution, normal distribution, and exponential distribution) are considered. The results are shown in Figure 11. We measure the performance improvement i.e., DC (Data Collision) reduction of the proposed method against

sequential (with respect to data ID) schedules on which no effort of data placement is put. Figure 11 shows the percentages of improvement s of ours over sequential. The improvement for the sequential is calculated by

$$\frac{\textit{sequential} - \textit{Ours}}{\textit{sequential}} \times 100\%.$$

As show in this result, the performance of proposed approach has little dependency on the number of data items. The performance improvement increases to more than 30%--40%. The results show the effectiveness of our approach.

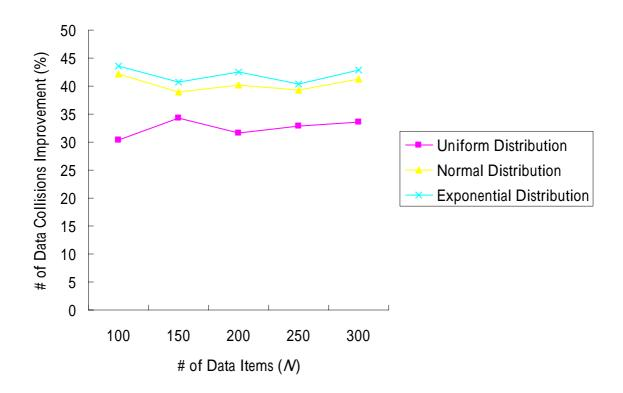


Figure 11: The improvement with change in the number of data items N. Three kind of distribution of query's occurrence frequency, uniform distribution, normal distribution, and exponential distribution, are considered.

In the second experiment, we change the number of query patterns M with 300 data items and 5% selectivity. The results are shown in the figure 12. As shown in this the performance improvement decreases with large number of queries.

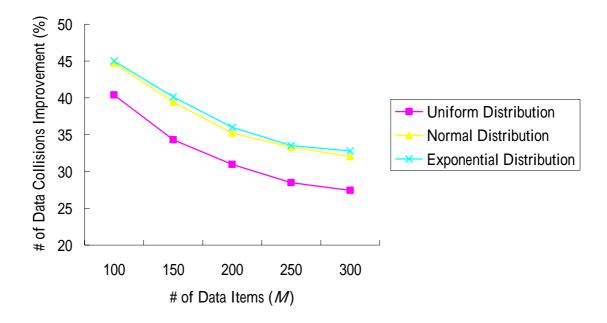


Figure 12: The improvement ratio with various numbers of query patterns *M*. Three kind of distribution of query's occurrence frequency, uniform distribution, normal distribution, and exponential distribution, are considered.

In the third experiment, we change selectivity values *S* with 100 query patterns and 300 data items. The results are shown in the figure 13. As shown in these results, our proposed method on the average

reduces the number of *DC*s occurred by 40.74%, 44.88%, and 46.00%) regarding the uniform distribution, normal distribution, and exponential distribution, respectively.

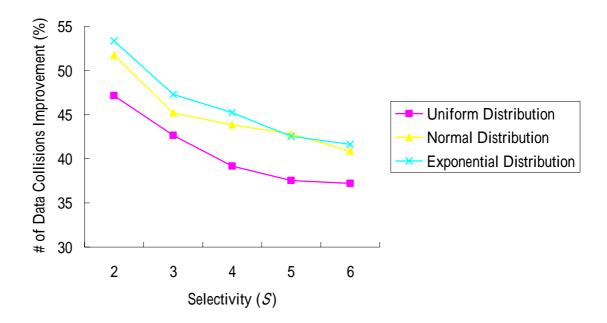


Figure 13: The improvement ratio with various selectivity S. Three kind of distribution of query's occurrence frequency, uniform distribution, normal distribution, and exponential distribution, are considered.

In above experiments we can observe that the cases of exponential distribution of  $freq(q_i)$  provide better performance than the others. The results show that more highly skewed query distributions achieve better performance with our method.

## 5. Conclusions

In this paper, we have formulated a new broadcast collision problem multi-channel mobile environment, and we have presented a two-stage algorithm for the

problem. The partitioning algorithm decides which data items can be scheduled into the same channel and reduces the data collision probability. Following the partition method, we proposed a flow based matching method to decide which two data items in different channels will be broadcasted in the same time slot. The matching algorithm can minimize the number of data collisions. From our simulation results, we have shown that our approach is efficiently.

#### Reference

- [1] S. Acharya, R. Alonso, M. Franklin, and S. Zdonik, ``Broadcast Disk: Data Management for Asymmetric Communication Environments," *ACM SIGMOD Conference*, pp. 199--210, 1995.
- [2] S. Acharya, M. Franklin, and S. Zdonik, "Disseminating Updates on Broadcast Disks," Very Large Data Bases Conference, pp. 354--365, 1996.
- [3] Y.I. Chang and W.H. Hsieh, "An Efficient Scheduling Method for Query-Set-based Broadcasting in Mobile Environment," *IEEE International Conference on Distributed Computing Systems Workshops*, pp. 478--483, 2004.
- [4] Y.I. Chang and C.N. Yang, ``A Complementary Approach to Data Broadcasting in Mobile Information Systems," *Data and Knowledge Engineering*, Vol. 40, pp. 181--194, 2002.
- [5] Ming-Syan Chen, Kun-Lung Wu, and Philip S. Yu," Optimizing Index Allocation for Sequential Data Broadcasting Mobile in Wireless Computing", IEEE Transactions Knowledge and Data Engineering, vol. 15, no. 1, 2003.
- [6] T. H. Cormen, C. E. Leiserson, and R. L.

- Rivest, *Introduction to Algorithms*, Second Edition, the MIT Press, 2001, pp. 651--669.
- [7] Yon Dohn Chung and Myoung Ho Kim, "An Index Replication Scheme for Wireless Data Broadcasting," *Journal of Systems and Software*, vol. 51, no. 3, 2000.
- [8] Y.D. Chung and M.H. Kim, "Effective Data Placement for Wireless Broadcast," *Distributed and Parallel Databases*, no. 9, pp. 133--150, 2001.
- [9] S. Hameed and N. Vaidya, "Efficient Algorithm for Scheduling Data Broadcast," *Wireless Networks*, Vol. 5, No. 3, pp. 183--193, 1999.
- [10] T. Imielinski, S. Viswanathan and B. R, Badrinath, "Energy Efficient Indexing on Air," *SiGMOD ACM*, 1994.
- [11] T. Imielinski, S. Viswanathan, and B.R. Badrinath, "Data on air: Organization and access," *IEEE Transactions on Knowledge and Data Engineering*, vol. 9, no. 3, pp. 353--372, 1997.
- [12] W. Kernighan, and S. Lin, ``An Efficient Heuristic Procedure for Partitioning Graph," *Bell System Technical Journal*, vol. 49, pp. 291--307, 1970.
- [13] Kam-Yiu Lam, Edward Chan, and Joe Chun-Hung Yuen, "Approaches for Broadcasting Temporal Data in Mobile

- Computing Systems," The Journal of Systems and Software 51, 2000.
- [14] V.C.S. Lee, K. W. Lam, S. Wu and E. Chan, "Broadcasting Consistent Data in Mobile Computing Environments," Proc. Of the 7<sup>th</sup> IEEE Symp. On Real-Time Technology and Application, 123--124, 2001.
- [15] G. Lee and S.C. Lo, "Broadcast Data Allocation for Efficient Access of Data in Multiple Items Mobile Environments," ACM/Baltzer Mobile *Networks and Applications*, vol. 8, pp. 365--375, 2003.
- [16] Guanling Lee, Shou-Chih Lo, and Arbee Chen, "Data Allocation Wireless Broadcast Channels Efficient Ouery Processing," IEEE Transactions on Computers, vol. 51, no. 10, 2002.
- [17] Shou-Chih Lo and Arbee L.P. Chen, "Optimal Index and Data Allocation in Multiple Broadcast Channels," Data Engineering, 2000.
- [18] W. C. Peng and M. S. Chen, "Dynamic Generation of data Broadcasting Programs for a Broadcast Disk Array in a Mobile Computing Environment," *Proc. of the* 9<sup>th</sup> *International Conference* on Information Knowledge Management, pp. 38--45, 2000.

- [19] K. Prabhakara, K.A. Hua, and J.H. Oh, "Multi-Level Multi-Channel Air Cache Designs for Broadcasting in a Mobile Proc. of the  $16^{th}$ Environment," International Conference Data Engineering, pp. 167--186, Feb.-Mar., 2000.
- [20] C. Su, L. Tassiulas, and V.J. Tsotras, "Broadcast Scheduling for Information Distribution," Wireless Networks, vol. 5, no. 2, pp. 137--147, 1998.
- [21] Kian-Lee Tan and Jeffrey Xu Yu, "Generating Broadcast Programs That Support Range Queries," Transactions on Knowledge and Data Engineering, 1998.
- [22] D.A. Tran, K.A. Hua, and K. Prabhakaran, "On the Efficient Use of Multiple Physical Channel Air Cache," Proc. IEEE Wireless Communication and Network Conference, pp 17--21, 2002.
- [23] Guang-Ming Wu, "An Efficient Data Placement for Query-Set-Based Broadcasting in Mobile Environment," Computer Communications, 2007.
- [24] Nitin H. Vaidya and Sohail Hameed, "Scheduling Data Broadcasting in Communication Asymmetric Environments," Kluwer Academic Publishers, vol. 5, 1999.

## 44 資訊管理研究

[25] Wai Gen Yee, Student Member, IEEE, Shamkant B. Navathe, Edward Omiecinski, and Christopher Jermaine, "Efficient Data Allocation over Multiple Channels at Broadcast Servers," *IEEE Transactions on Computers*, vol. 51, 2002.